MC033X | DATASHEET



Macro lens for 2/3" detectors, magnification 0.333x, C mount



KEY ADVANTAGES

Nearly zero distortion

Suitable for any measurement application where telecentricity is not required

High resolution

MC Series has been specifically designed to work in "macro" configuration

Compactness

MC Series small outer diameter (15 mm) fits those applications where only little room for optical components is available

MC series macro lenses are designed to capture images of small objects when both very good resolution and nearly zero distortion are needed.

SPECIFICATIONS

Optical specifications

(x)	0.333
(mm)	11.0
	2/3"
(mm)	103.0
(mm)	28
	5.3
	7
(%)	< 0.05
(mm)	3.3
(µm)	13.0
	(mm) (mm) (mm) (%) (mm)

Mechanical specifications

Mount		С	
Length ⁶	(mm)	31.1	
Outer diameter	(mm)	30.0	
Mass	(g)	28	

 1 Working distance: distance between the front end of the mechanics and the object. Set this distance within $\pm 3\%$ of the nominal value for maximum resolution and minimum distortion.

² working f/N: the real f/N of a lens in operating conditions.

³ Percent deviation of the real image compared to an ideal, undistorted image. Typical (average production) values and maximum (guaranteed) values are listed.

- ⁴ At the borders of the field depth the image can be still used for measurement but, to get a very sharp image, only half of the nominal field depth should be considered. Pixel size used for calculation is 3.45 µm.
- 5 Object side, calculated with the Rayleigh criterion with λ = 520 nm
- ⁶ Measured from the front end of the mechanics to the camera flange.

FIELD OF VIEW

Sensors	(mm x mm)
1/3" (4.80 x 3.60 mm x mm)	14.41 x 10.81
1/2.5" (5.70 x 4.28 mm x mm)	17.12 x 12.85
1/2" (6.40 x 4.80 mm x mm)	19.22 x 14.41
1/1.8" (7.13 x 5.33 mm x mm)	21.41 x 16.01
2/3" (8.50 x 7.09 mm x mm)	25.53 x 21.29

COMPATIBLE PRODUCTS

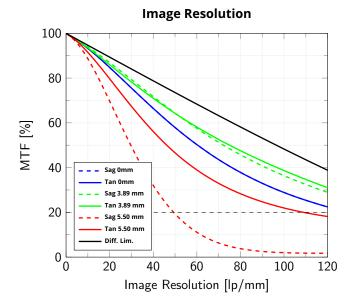
Full list of compatible products available here.



A wide selection of innovative machine vision components.

All product specifications and data are subject to change without notice to improve reliability, functionality, design or other. Photos and pictures are for illustration purposes only. Data are reported by design, actual lens performance may vary due to manufacturing tolerances.





Modulation Transfer Function (MTF) vs. Image Resolution, wavelength range 486 nm - 656 nm. Fields in legend are represented as distance from the optical axis to the corner of the image

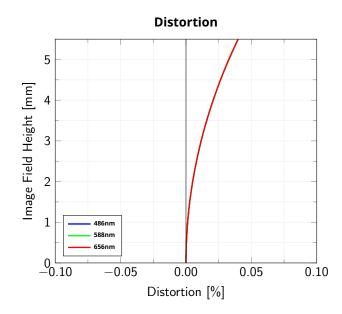
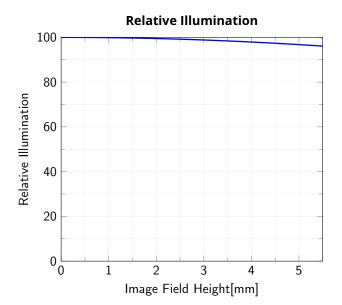
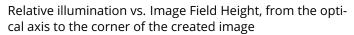
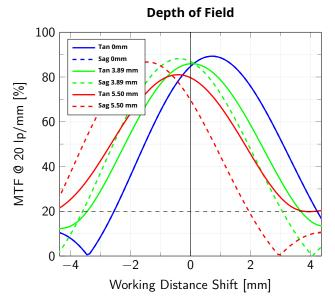


Image Field Height vs. Distortion, from the optical axis to the corner of the image







Modulation Transfer Function (MTF) @ 20 lp/mm vs. Working Distance Shift from the best focus Working Distance, wavelength range 486 nm - 656 nm. Fields in legend are represented as distance from the center of the image.

All product specifications and data are subject to change without notice to improve reliability, functionality, design or other. Photos and pictures are for illustration purposes only. Data are reported by design, actual lens performance may vary due to manufacturing tolerances.